

The ideal solution for commercial and industrial outdoor lighting



PRODUCT PRESENTATION2022WWW.ASD-LIGHTING.COM







LSB2 page 6



LSB2HV HIGH VOLTAGE page 7



LSB2 COLOR SELECTABLE page 8



BRACKETS page 10



LENSES




PHOTOCELL KITS page 11



LSB2 WITH PRE-INSTALLED BRACKET page 9

LED AREA LIGHT



APPLICATION

ENERGY SAVING & EFFICIENCY

CERTIFICATION **& WARRANTY**



This fixture is ideal for commercial and industrial outdoor lighting. Common uses for this fixture include: roadway lighting, highway lighting, parks, parking lots, walkways, and many other applications. The fixture is Wet location rated.

This fixture will save you a significant amount of money in its lifetime by providing high lumen output with low energy consumption.

ASD provides 5-year warranty along with UL and DLC Premium certifications to guarantee top quality products and safety, also allowing participation in rebates.



LED AREA LIGHT has durable die-cast aluminum housing and is 3G vibration rated to ensure strength of construction and longevity. The housing is sealed against moisture and environmental contaminants and is designed to maximize heat dissipation and protect the light chips.



LED AREA LIGHT HIGH VOLTAGE models have a professional energy-efficient LED driver to ensure high performance and protection against water and dust at 277-480V.

COLOR SELECTABLE MODELS

LED AREA LIGHT Color Selectable allows you to set it to 3000K, 4000K or 5000K with a simple switch. You can choose color temperature depending on different requirements and environment.



WITH PRE-INSTALLED **BRACKET MODELS**

I FD AREA LIGHT WITH PRE-INSTALLED BRACKET is the complete set with slip-fitter or arm bracket for customers who prefer to get the fixture and the bracket conveniently put together in one box.



ANTI-DROP SCREW

HOUSING

Durable die-cast aluminium construction, supports installation on various types of brackets.

LEDs

Highly efficient LEDs provides more than 130 lumen per watt output.


LENS

Different types of lenses for customized lighting.

DRIVER

Energy-efficient dimmable LED driver provides stable light output, with economic power consumption.

LED AREA LIGHT



LSB2

LED AREA LIGHT has durable die-cast aluminum housing and is 3G vibration rated to ensure strength of construction and longevity. The housing is sealed against moisture and environmental contaminants and is designed to maximize heat dissipation and protect the light chips.



60W, 100W, 150W, 185W, 240W, 300W, 400W, 500W



DURABLE DIE-CAST ALUMINUM HOUSING



-40°F TO +140°F AMBIENT TEMPERATURE

 \bigcirc

3G VIBRATION RATED

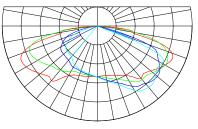
White





3000K, 4000K, 5000K

luminous intensity distribution diagram



Black





LSB2HV **High Voltage**



100W, 150W, 185W, 240W, 300W, 400W, 500W



DURABLE DIE-CAST ALUMINUM HOUSING



-40°F TO +140°F AMBIENT TEMPERATURE

5

3G VIBRATION RATED

White Bronze



LED AREA LIGHT HIGH VOLTAGE models have a professional energy-efficient LED driver to ensure high performance and protection against water and dust at 277-480V.





luminous intensity distribution diagram





LSB2-AC **Color Selectable**

LED AREA LIGHT Color Selectable allows you to set it to 3000K, 4000K or 5000K with a simple switch. You can choose color temperature depending on different requirements and environment.



300W

F

DURABLE DIE-CAST ALUMINUM HOUSING

۲

B

3G VIBRATION RATED

Bronze



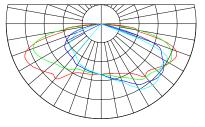




3000K, 4000K, 5000K

-40°F TO +140°F AMBIENT TEMPERATURE

luminous intensity distribution diagram







LSB2 with pre-installed bracket

LED AREA LIGHT WITH PRE-INSTALLED BRACKET is the complete set with slip-fitter or arm bracket for customers who prefer to get the fixture and the bracket conveniently put together in one box.



100W, 150W, 185W, 300W



DURABLE DIE-CAST ALUMINUM HOUSING

З;

-40°F TO +140°F AMBIENT TEMPERATURE

F

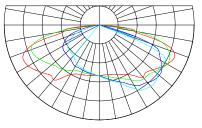
Bronze

3G VIBRATION RATED





luminous intensity distribution diagram






MOUNTING BRACKETS



ADJUSTABLE ARM MOUNTING BRACKET for round and square poles



ARM MOUNTING BRACKET for round and square poles



for poles Ø2"



FULL TRUNNION MOUNTING BRACKET





FLOODLIGHT MOUNTING BRACKET



SLIP FITTER BRACKET

LENSES & PHOTOCELL KIT







TIPE II-M

TIPE III-M BY DEFAULT

TIPE IV-M



TIPE V-M



FLOODLIGHT DISTRIBUTION 30°



PHOTOCELL KIT





EASY INSTALLATION



AUTOMATIC SWITCH ON/OFF





Model	Input Voltage	Dimming	Power	Lumen	ССТ	Finish	Side, Inch	Pcs in Carton	Certification
ASD-LSB2-60D50W-PRM	120-277V	1-10V	60W	8520	5000	White	16-15/16" x 11-15/16" x 4-1/16"	1	UL / DLC PRM
ASD-LSB2-100D40B-PRM	120-277V	1-10V	100W	13200	4000	Bronze	16-15/16" x 11-15/16" x 4-1/16"	1	UL / DLC PRM
ASD-LSB2-100D50B-PRM	120-277V	1-10V	100W	13400	5000	Bronze	16-15/16" x 11-15/16" x 4-1/16"	1	UL / DLC PRM
ASD-LSB2-150D40B-PRM	120-277V	1-10V	150W	19650	4000	Bronze	16-15/16" x 11-15/16" x 4-1/16"	1	UL / DLC PRM
ASD-LSB2-150D50B-PRM	120-277V	1-10V	150W	19800	5000	Bronze	16-15/16" x 11-15/16" x 4-1/16"	1	UL / DLC PRM
ASD-LSB2-150D50W-PRM	120-277V	1-10V	150W	19800	5000	White	16-15/16" x 11-15/16" x 4-1/16"	1	UL / DLC PRM
ASD-LSB2-150D50-BK	120-277V	1-10V	150W	19800	5000	Black	16-15/16" x 11-15/16" x 4-1/16"	1	UL / DLC PRM
ASD-LSB2-150D50-SL	120-277V	1-10V	150W	19800	5000	Silver	16-15/16" x 11-15/16" x 4-1/16"	1	UL / DLC PRM
ASD-LSB2-185D30B-PRM	120-277V	1-10V	185W	24050	3000	Bronze	16-15/16" x 11-15/16" x 4-1/16"	1	UL / DLC PRM
ASD-LSB2-185D50B-PRM	120-277V	1-10V	185W	24420	5000	Bronze	16-15/16" x 11-15/16" x 4-1/16"	1	UL / DLC PRM
ASD-LSB2-185D50W-PRM	120-277V	1-10V	185W	24420	5000	White	16-15/16" x 11-15/16" x 4-1/16"	1	UL / DLC PRM
ASD-LSB2-240D50B-PRM	120-277V	1-10V	240W	31680	5000	Bronze	23-1/2" x 11-15/16" x 4-1/16"	1	UL / DLC PRM
ASD-LSB2-300D40B-PRM	120-277V	1-10V	300W	39600	4000	Bronze	23-1/2" x 11-15/16" x 4-1/16"	1	UL / DLC PRM
ASD-LSB2-300D50B-PRM	120-277V	1-10V	300W	40200	5000	Bronze	23-1/2" x 11-15/16" x 4-1/16"	1	UL / DLC PRM
ASD-LSB2-300D50W-PRM	120-277V	1-10V	300W	40200	5000	White	23-1/2" x 11-15/16" x 4-1/16"	1	UL / DLC PRM
ASD-LSB2-300D50-BK	120-277V	1-10V	300W	40200	5000	Black	23-1/2" x 11-15/16" x 4-1/16"	1	UL / DLC PRM
ASD-LSB2-300D50-SL	120-277V	1-10V	300W	40200	5000	Silver	23-1/2" x 11-15/16" x 4-1/16"	1	UL / DLC PRM
ASD-LSB2-400D50B-PRM	120-277V	1-10V	400W	54800	5000	Bronze	30-3/16" x 13-3/8" x 4-13/16"	1	UL / DLC PRM
ASD-LSB2-500D50B-PRM	120-277V	1-10V	500W	66000	5000	Bronze	30-3/16" x 13-3/8" x 4-13/16"	1	UL / DLC PRM

LSB2 High Voltage

ge Dimming	Power	Lumen	CCT	Finish	Side, Inch	Pcs in Carton	Certification
			5000				
V 0-10V	100W	13400	5000	Bronze	16-15/16" x 11-15/16" x 4-1/16"	1	UL / DLC PRM
V 0-10V	150W	19800	5000	Bronze	16-15/16" x 11-15/16" x 4-1/16"	1	UL / DLC PRM
V 0-10V	150W	19800	5000	White	16-15/16" x 11-15/16" x 4-1/16"	1	UL / DLC PRM
V 0-10V	185W	24420	5000	Bronze	16-15/16" x 11-15/16" x 4-1/16"	1	UL / DLC PRM
V 0-10V	240W	31680	5000	Bronze	23-1/2" x 11-15/16" x 4-1/16"	1	UL / DLC PRM
V 0-10V	300W	42200	5000	Bronze	23-1/2" x 11-15/16" x 4-1/16"	1	UL / DLC PRM
V 0-10V	300W	42200	5000	White	23-1/2" x 11-15/16" x 4-1/16"	1	UL / DLC PRM
V 0-10V	400W	54800	5000	Bronze	30-3/16" x 13-3/8" x 4-13/16"	1	UL / DLC PRM
V 0-10V	500W	66000	5000	Bronze	30-3/16" x 13-3/8" x 4-13/16"	1	UL / DLC PRM
	DV D-10V DV D-10V	DV 0-10V 100W DV 0-10V 150W DV 0-10V 150W DV 0-10V 185W DV 0-10V 240W DV 0-10V 300W DV 0-10V 300W DV 0-10V 300W DV 0-10V 300W	DV 0-10V 100W 13400 DV 0-10V 150W 19800 DV 0-10V 150W 19800 DV 0-10V 150W 19800 DV 0-10V 185W 24420 DV 0-10V 240W 31680 DV 0-10V 300W 42200 DV 0-10V 300W 42200 DV 0-10V 400W 54800	DV 0-10V 100W 13400 5000 DV 0-10V 150W 19800 5000 DV 0-10V 150W 19800 5000 DV 0-10V 150W 19800 5000 DV 0-10V 185W 24420 5000 DV 0-10V 240W 31680 5000 DV 0-10V 300W 42200 5000 DV 0-10V 300W 42200 5000 DV 0-10V 400W 54800 5000	DV 0-10V 100W 13400 5000 Bronze DV 0-10V 150W 19800 5000 Bronze DV 0-10V 150W 19800 5000 White DV 0-10V 185W 24420 5000 Bronze DV 0-10V 185W 24420 5000 Bronze DV 0-10V 240W 31680 5000 Bronze DV 0-10V 300W 42200 5000 White DV 0-10V 400W 54800 5000 Bronze	DV 0-10V 100W 13400 5000 Bronze 16-15/16" x 11-15/16" x 4-1/16" DV 0-10V 150W 19800 5000 Bronze 16-15/16" x 11-15/16" x 4-1/16" DV 0-10V 150W 19800 5000 White 16-15/16" x 11-15/16" x 4-1/16" DV 0-10V 150W 19800 5000 Bronze 16-15/16" x 11-15/16" x 4-1/16" DV 0-10V 185W 24420 5000 Bronze 16-15/16" x 11-15/16" x 4-1/16" DV 0-10V 185W 24420 5000 Bronze 23-1/2" x 11-15/16" x 4-1/16" DV 0-10V 240W 31680 5000 Bronze 23-1/2" x 11-15/16" x 4-1/16" DV 0-10V 300W 42200 5000 Bronze 23-1/2" x 11-15/16" x 4-1/16" DV 0-10V 300W 42200 5000 White 23-1/2" x 11-15/16" x 4-1/16" DV 0-10V 300W 42200 5000 Bronze 30-3/16" x 13-3/8" x 4-13/16"	DV 0-10V 100W 13400 5000 Bronze 16-15/16" x 11-15/16" x 4-1/16" 1 DV 0-10V 150W 19800 5000 Bronze 16-15/16" x 11-15/16" x 4-1/16" 1 DV 0-10V 150W 19800 5000 White 16-15/16" x 11-15/16" x 4-1/16" 1 DV 0-10V 185W 24420 5000 Bronze 16-15/16" x 11-15/16" x 4-1/16" 1 DV 0-10V 185W 24420 5000 Bronze 23-1/2" x 11-15/16" x 4-1/16" 1 DV 0-10V 240W 31680 5000 Bronze 23-1/2" x 11-15/16" x 4-1/16" 1 DV 0-10V 300W 42200 5000 Bronze 23-1/2" x 11-15/16" x 4-1/16" 1 DV 0-10V 300W 42200 5000 Bronze 23-1/2" x 11-15/16" x 4-1/16" 1 DV 0-10V 300W 42200 5000 Bronze 30-3/16" x 13-3/8" x 4-13/16" 1

LSB2 Color Selectable

Model	Input Voltage	Dimming	Power	Lumen	CCT	Finish	Side, Inch	Pcs in Carton	Certification
ASD-LSB2-300DAC-BZ	120-277V	1-10V	300W	39000	3000/4000/5000	Bronze	16-15/16" x 11-15/16" x 4-1/16"	1	UL / DLC PRM

LSB2 with pre-installed bracket

Model	Input Voltage	Dimming	Power	Lumen	ССТ	Finish	Side, Inch	Pcs in Carton	Certification	Bracket model
ASD-LSB2-100D50B-SF	120-277V	1-10V	100W	13400	5000	Bronze	25-1/4" x 11-15/16" x 4-1/16"	1	UL / DLC PRM	ASD-SF-LSB2-BR
ASD-LSB2-100D50B-AR	120-277V	1-10V	100W	13400	5000	Bronze	23-1/8" x 11-15/16" x 5-7/16"	1	UL / DLC PRM	ASD-AM-LSB2-BR
ASD-LSB2-150D50B-SF	120-277V	1-10V	150W	19800	5000	Bronze	25-1/4" x 11-15/16" x 4-1/16"	1	UL / DLC PRM	ASD-SF-LSB2-BR
ASD-LSB2-150D50B-AR	120-277V	1-10V	150W	19800	5000	Bronze	23-1/8" x 11-15/16" x 5-7/16"	1	UL / DLC PRM	ASD-AM-LSB2-BR
ASD-LSB2-185D50B-SF	120-277V	1-10V	185W	24420	5000	Bronze	25-1/4" x 11-15/16" x 4-1/16"	1	UL / DLC PRM	ASD-SF-LSB2-BR
ASD-LSB2-185D50B-AR	120-277V	1-10V	185W	24420	5000	Bronze	23-1/8" x 11-15/16" x 5-7/16"	1	UL / DLC PRM	ASD-AM-LSB2-BR
ASD-LSB2-300D50B-SF	120-277V	1-10V	300W	40200	5000	Bronze	31-7/8" x 11-15/16" x 4-1/16"	1	UL / DLC PRM	ASD-SF-LSB2-BR
ASD-LSB2-300D50B-AR	120-277V	1-10V	300W	40200	5000	Bronze	29-11/16" x 11-15/16" x 5-3/8"	1	UL / DLC PRM	ASD-AM-LSB2-BR







1.5.

1. 2. 20

1.7.1

. . . .

60W 100W

150W 185W

240W 300W

400W 500W

____ --------CITETIT ----.



MOUNTING	ACCESSORIES				
BRACKETS	Model	Applicable Models	Finish	Dimensions LxWxH	Pcs. per Carton
Slip Fitter	ASD-SF-LSB2-BR ASD-SF-LSB2-WH ASD-SF-LSB2-BK ASD-SF-LSB2-SL	LSB2, LSB2HV LSB2, LSB2HV LSB2, LSB2HV LSB2, LSB2HV LSB2, LSB2HV	Bronze White Black Silver	10-11/16" x 4" x 3-3/8" 10-11/16" x 4" x 3-3/8" 10-11/16" x 4" x 3-3/8" 10-11/16" x 4" x 3-3/8"	10 10 10 10
Full Trunnion	ASD-TR-LSB2-BR ASD-TR-LSB2-WH ASD-TR-LSB2-BK ASD-TR-LSB2-SL	LSB2, LSB2HV LSB2, LSB2HV LSB2, LSB2HV LSB2, LSB2HV LSB2, LSB2HV	Bronze White Black Silver	7-1/16" x 5-7/8" x 2-3/8" 7-1/16" x 5-7/8" x 2-3/8" 7-1/16" x 5-7/8" x 2-3/8" 7-1/16" x 5-7/8" x 2-3/8"	10 10 10 10
Adjustable Arm	ASD-AMR-LSB2-BR	LSB2, LSB2HV	Bronze	9" x 6-1/4" x 3-15/16"	10
Arm	ASD-AM-LSB2-BR ASD-AM-LSB2-WH ASD-AM-LSB2-BK ASD-AM-LSB2-SL	LSB2, LSB2HV LSB2, LSB2HV LSB2, LSB2HV LSB2, LSB2HV LSB2, LSB2HV	Bronze White Black Silver	8-1/2" x 3-3/4" x 4-3/4" 8-1/2" x 3-3/4" x 4-3/4" 8-1/2" x 3-3/4" x 4-3/4" 8-1/2" x 3-3/4" x 4-3/4"	10 10 10 10
Floodlight	ASD-FM-LSB2-100/300BR ASD-FM-LSB2-400/500BR	LSB2 60-300W, LSB2HV 100-300W LSB2 400-500W, LSB2HV 400-500W	Bronze Bronze	12-5/6" x 12-3/8" x 2-9/16" 12-1/2" x 13-3/8" x 2-3/4"	10 5





CI		I ENIC	
L	EAL	LEINS	

Floodlight distribution 30° Type II-M Type IV-M Type V-M



Floodlight distribution 30° ASD-LFL-LSB

Type II-M 150x75° ASD-L2M-LSB Type IV-M 160x70° ASD-L4M-LSB Type V-M 150° ASD-L5M-LSB



PHOTOCELL KIT

for regular voltage for high voltage

ACCE	SSORIES			
	Model	Applicable Models	Dimensions LxWxH	Pcs. per Carton
ASD-PC-	LSB	LSB2 60W-500W	3-1/4" x 3-1/4" x 3-7/16"	100
ASD-PC-	LSBHV	LSB2HV 100W- 500W	3-3/8" x 3-3/8" x 2-5/8"	24
	>			



icable Models	Finish	Dimensions LxWxH	Pcs. per Carton
2, LSB2HV	Clear	11" x 5-7/8" x 1/2"	50
2, LSB2HV	Clear	11" x 5-7/8" x 1/2"	50
2, LSB2HV	Clear	11" x 5-7/8" x 1/2"	50
2, LSB2HV	Clear	11" x 5-7/8" x 1/2"	50



LED AREA LIGHT



SINCE 1999

ASD LIGHTING CORP





ASD Lighting Corp has become one of the leading LED lighting brands in the United States for commercial and residential applications.



QUALITY

For the production of ASD Luminaires we carefully choose the highest quality components to ensure efficiency and longevity.



LOGISTICS

We are constantly improving our warehouse system so that delivery and storage of ASD products is not only profitable but fast and convenient.